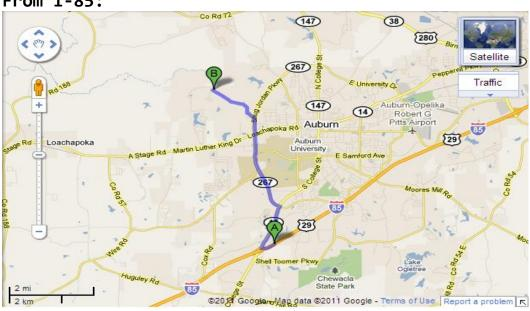
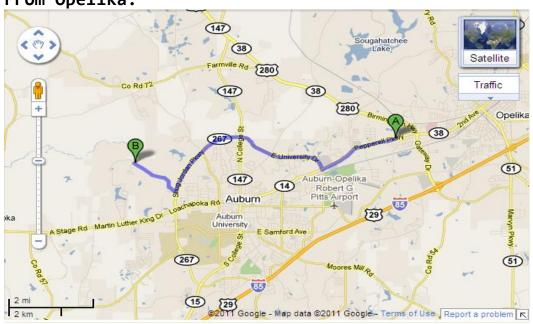
## From I-85:



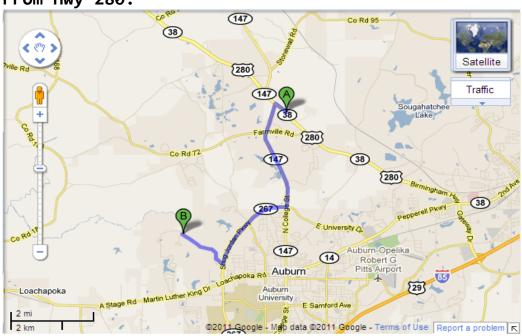
1. Head southwest on I-85 S toward Exit 51	0.2 mi
2. Take exit 51 toward AL-147 N/AL-15 N/S College St	0.1 mi
3. Keep right at the fork, follow signs for AL-147 N/Auburn/Auburn Univ and merge onto AL-147 N/AL-15 N/S College St	1.3 mi
4. Turn left at Shug Jordan Pkwy	.i 2.7 mi
5. Turn left at Richland Rd	1.4 m

## From Opelika:



1. Head west on Pepperell Pkwy toward N 29th St	
2. Continue onto Opelika Rd	1.5 mi
2. Continue onto Openka Nu	0.5 mi
3. Turn right at E University Dr	0.0
4. Continue onto AL-267 S/Shug Jordan Pkwy	2.3 mi
	2.3 mi
5. Turn right at Richland Rd	1.4 mi

## From Hwy 280:



- 1. Head northwest on AL-38 W/US-280 W toward AL-147 N
- 2. Take the 1st left onto AL-147 S
- 3. Turn right at AL-267 S/Shug Jordan Pkwy
- 4. Turn right at Richland Rd

0.3 mi

2.9 mi

2.4 mi

1.4 mi